# NVIDIA QUADRO VIRTUAL DATA CENTER WORKSTATION APPLICATION SIZING GUIDE FOR DASSAULT SYSTÈMES CATIA

## **APPLICATION GUIDE**

Ver 2.2



## **EXECUTIVE SUMMARY**

This document provides insights into how to deploy NVIDIA® Quadro® Virtual Data Center Workstation (Quadro vDWS) software for CATIA users. Recommendations are based on actual customer deployments and benchmarking data and cover three common questions:

Which NVIDIA GPU should I use for my business needs?

How do I select the right profile(s) for the types of users I will have?

How many users can be supported (user density) per server?

Since user behavior varies and is a critical factor in determining the best GPU and profile size, recommendations are made for three user types along with two levels of quality of service (QoS) for each user type: Dedicated Performance and Typical Customer Deployment. User types are segmented as either light, medium or heavy based on type of workflow and the size of the model/data they are working with. Users with more advanced graphics requirements and using larger data sets are categorized as heavy users, for example. Light and medium users require less graphics and typically work with smaller model sizes. Recommendations for each of those users within each level of service along with the server configuration are shown below.

The vGPU profiles listed in the Dedicated Performance and Typical Customer Deployment tables below were created by first understanding the graphic performance of a Quadro workstation GPU (for example, Quadro P2200). The benchmark scores of the physical workstation card were then aligned with the scores outputted for the virtual GPU. It is important to note; the Dedicated Performance table is based upon Equal Share scheduler and does not oversubscribe the GPU compute engine, resulting in the same GPU performance at all times. Similar to vCPU to physical core oversubscription, many virtual GPUs can utilize the same physical GPU compute engine. The GPU compute engine can be oversubscribed by selecting the Best Effort GPU scheduler policy which best utilizes the GPU during idle and not fully utilized times. For many customer deployments, it is not typical that 12 users will be executing rendering requests simultaneously or even to the degree which were replicated in dedicated performance testing, therefore selecting the best effort scheduler often results in a 2-3x oversubscription of the GPU compute engine which results in 2-3x the number of users. The degree to which higher scalability is achieved is dependent on the typical day to day activities of your users, such as the number of meetings and the length of lunch or breaks, multi-tasking, etc. It is recommended to test and validate the appropriate GPU scheduling policy to meet the needs of your users.

#### **DEDICATED PERFORMANCE**



#### TYPICAL CUSTOMER DEPLOYMENT

16-24 Users per Server

> T4-2Q 4vCPU 8-16GB RAM Light User

12-18 Users per Server

T4-2Q/4Q, RTX6000-4Q, RTX8000-8Q 8vCPU 16-32GB RAM 6-9
Users per Server

RTX 6000-8Q, RTX6000-12Q 12vCPU+ >96GB RAM

Medium User Heavy User

#### REFERENCE SERVER LAB BUILDS

#### **6x NVIDIA T4 GPUs**

2x Intel Xeon Gold 6154 128-512-768 GB RAM 10GbE Network Flash Based Storage

## **3x Quadro RTX 6000 GPUs**

2x Intel Xeon Gold 6154 512-768+ GB RAM 10GbE Network Flash Based Storage

#### 3x Quadro RTX 8000 GPUs

2x Intel Xeon Gold 6154 512-768+ GB RAM 10GbE Network Flash Based Storage

Table 1. Sample CATIA VDI Deployment Configurations

These recommendations are meant to be a guide. The most successful customer deployments start with a proof of concept and are "tuned" throughout the lifecycle of the deployment. Beginning with a POC enables customers to understand the expectations and behavior of their users and optimize their deployment for the best user density while maintaining required performance levels. Continued maintenance is important because user behavior can change over the course of a project and as the role of an individual changes in the organization. An engineer that was once a light graphics user might become a heavy graphics user when they change teams or are assigned a different project. Management and monitoring tools enable administrators and IT staff to ensure their deployment is optimized for each user.

## ABOUT DASSAULT SYSTÈMES CATIA

CATIA delivers the unique ability not only to model any product, but to do so in the context of its reallife behavior: design in the age of experience. Systems architects, engineers, designers and all contributors can define, imagine and shape the connected world. The benchmark used for this application sizing guide is based upon CATIA V6 R2012.

CATIA, powered by Dassault Systèmes 3DEXPERIENCE platform, delivers:

- A social design environment built on a single source of truth and accessed through powerful 3D dashboards that drive business intelligence, real-time concurrent design, and collaboration across all stakeholders including mobile workers.
- An instinctive 3DEXPERIENCE, for both experienced and occasional users with world-class 3D modeling and simulation capabilities that optimize the effectiveness of every user.
- An inclusive product development platform that is easily integrated with existing processes & tools. This enables multiple disciplines to leverage powerful and integrated specialist applications across all phases of the product development process.
- 3DEXPERIENCE relies on a PLM database where user data is synchronized within a database, therefore the user does not connect to a local file. This database driven architecture prevents issues such as synchronizing work across teams and maintaining a single version of truth. If the PLM database is hosted on a server which is not in close proximity, the user may experience

additional waits/delays when working from home or even using a corporate network with limited speeds since the data must be pulled and saved to the database. With NVIDIA Quadro vDWS, the virtual workstation and the database can be located within the same data center, with a high-speed interconnect (10GbE or InfiniBand) reducing database search, load and store times to a minimum and resulting in a much-improved user experience.

Dassault Systèmes worked closely with NVIDIA to certify CATIA for deployment in the private cloud in a VDI environment with NVIDIA Quadro vDWS software. Deploying in a VDI environment eliminates the need to install CATIA on a local client, which can help reduce IT support and maintenance costs and enable greater mobility and collaboration. This virtual workstation deployment option enhances flexibility and further expands the wide variety of platform choices available to CATIA customers.

If you are using CATIA V6 R2013x and above, CATIA Live Rendering is available with GPU ray tracing physically based rendering. 3DEXPERIENCE R2017x and later versions show much better scalability with large models and more powerful GPU.

#### ABOUT NVIDIA QUADRO VIRTUAL DATA CENTER WORKSTATION

NVIDIA virtual GPU (vGPU) software enables the delivery of graphics-rich virtual desktops and workstations accelerated by NVIDIA GPUs. NVIDIA Quadro vDWS software is based on NVIDIA virtual GPU technology and includes the Quadro graphics driver required by professional 3D applications. The Quadro vDWS license enables sharing the same NVIDIA GPU across multiple virtual machines running an application, so every virtualized user has access to an experience that the application ISV has intended; only provided with NVIDIA Quadro.

NVIDIA Quadro is the world's preeminent visual computing platform, trusted by millions of creative and technical professionals to accelerate their workflows. With Quadro vDWS software, you can deliver the most powerful virtual workstation from the data center. This frees your most innovative professionals to work from anywhere and on any device, with access to the familiar tools they trust. Certified with more than 140 servers and supported by every major public cloud vendor, Quadro vDWS is the industry standard for virtualized enterprises.

To deploy an NVIDIA vGPU solution for Dassault Systèmes CATIA, you will need NVIDIA GPUs and a Quadro vDWS software license for each user.

#### **FINDINGS**

To determine the optimal configuration of Quadro vDWS for CATIA, both user performance and scalability were considered based on data from industry benchmarks as well as insights from customer best practices.

- 1. Benchmarking based on the industry standard SPECviewperf 13<sup>1</sup>.
- 2. Documenting customer best practices using Dassault Systèmes CATIA with Quadro vDWS

The following tables summarize the recommended configurations based on benchmarking data and customer best practices. These recommendations take into account the performance requirements for different user types as well as optimizing for scale, or user density, on the server to achieve the best total cost of ownership. The performance of the equivalent physical Quadro workstation card was also measured and then analyzed. A 10% threshold was used to align the equivalent physical Quadro workstation card with the reported VDI performance score.

<sup>&</sup>lt;sup>1</sup> For more information about SPECviewperf 13 see <a href="www.spec.org">www.spec.org</a>

#### NVIDIA QUADRO VIRTUAL DATA CENTER WORKSTATION SIZING GUIDE FOR DASSAULT SYSTÈMES CATIA

The dedicated performance table illustrates recommendations based upon the fixed share scheduler, which provides the most consistent dedicated performance at all times. However, most customer deployments typically select the best effort GPU scheduler policy to achieve better utilization of the GPU, which usually results in supporting more users per server and better TCO per user. It is important to keep scheduling policy in mind when comparing the two tables to one another.

For more on the GPU scheduling options, refer to Deployment Best Practices, Section 5 below: UNDERSTANDING THE GPU SCHEDULER

#### **DEDICATED PERFORMANCE**

User Type	Equivalent Performance Level +/-10%	Users per Server	vCPUs	vGPU Profile	vMe mory	CPUs	GPUs	Memo ry	Storage Type	Networ king
Light	Quadro P2200	12	8	T4-8Q	8GB	2x Intel Xeon Gold 6154	6x T4	128GB	Flash- Based	10GbE
Medium	Quadro P4000	6	8	T4-16Q	8GB	2x Intel Xeon Gold 6154	6x T4	128GB	Flash- Based	10GbE
	Quadro RTX 4000	6	8	RTX6000/8000- 16Q	8GB	2x Intel Xeon Gold 6154	3x RTX 6000/8000	128GB	Flash- Based	10GbE
Heavy	Quadro RTX 6000/8000	3	12	RTX6000/8000- 24Q	8GB	2x Intel Xeon Gold 6154	3x RTX 6000/8000	128GB	Flash- Based	10GbE

#### TYPICAL CUSTOMER DEPLOYMENT

User Type	Equivalent Performance Level+/-10%	Users per Server	vCPUs	vGPU Profile	vMe mory	CPUs	GPUs	Memo ry	Storage Type	Netwo rking
Light	Quadro P2200	16 - 24	4	T4-2Q	12- 16GB	2x Intel Xeon Gold 6154	6x T4	384GB	Flash-Based	10GbE
AA	Quadro P4000	12 - 18	4	T4-4Q	16- 32GB	2x Intel Xeon Gold 6154	6x T4	384- 512GB	Flash-Based	10GbE
Medium	Quadro RTX 4000	18	8	RTX6000-4Q, RTX8000-8Q	16- 32GB	2x Intel Xeon Gold 6154	3x RTX 6000/8000	128GB	Flash-Based	10GbE
Heavy	Quadro RTX 6000/8000	6 - 9	8-12	RTX6000-8Q RTX8000-12Q	> 96GB	2x Intel Xeon Gold 6154	3x RTX 6000/8000	384- 1TB	Flash-Based	10GbE

Table 2. Server configurations for customer deployments of Dassault Systèmes CATIA in a VDI environment.

#### NVIDIA T4 WITH QUADRO vDWS FOR LIGHT TO MEDIUM USERS

Quadro vDWS combined with NVIDIA T4 is recommended for virtualizing Dassault Systèmes CATIA. The T4 GPU performance is in line with commonly used Quadro GPUs, such as the Quadro P4000, used in physical workstations for Dassault Systèmes CATIA. When compared with the P4, the T4 offers double the frame buffer which enables professional users to work with even larger model sizes and provides about a 25% performance improvement versus the previous generation P4. The T4 adds support for new features like VP9 and H.265 which can be used for video play-back.

The T4 GPU is a single width, half height form factor and requires less power than other GPUs, allowing it to be powered via the standard PCIe bus. This results in a high-density solution accommodating up to six T4 GPUs per server. SPECviewperf 13 benchmark results show that six T4 GPUs in a server configured with two Intel Xeon Gold 6154 CPUs is a well-balanced configuration for Dassault Systèmes CATIA.

Based on SPECviewperf 13 results, there are enough CPU resources available to host six T4 GPUs in a single 2 rack unit (RU), 2-socket server running Dassault Systèmes CATIA on 24 virtual machines. The testing shows no performance degradation running 24 virtual machines (four per GPU) in comparison to 4 virtual machines (four per GPU) demonstrating a great balance between CPU and GPU resources.

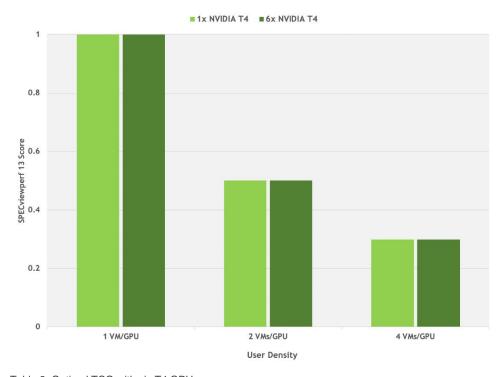


Table 3. Optimal TCO with six T4 GPUs

#### QUADRO RTX 6000/8000 WITH QUADRO vDWS FOR HEAVY USERS

Built on the innovative NVIDIA RTX platform, the Quadro RTX 6000 and Quadro RTX 8000 GPUs are uniquely positioned to power the most demanding professional visualization workloads. They are an integral part of the NVIDIA RTX Server solution, which can run various workloads including powerful virtual workstations. You'll find that the performance of the Quadro RTX 6000 and Quadro RTX 8000 GPUs is very comparable, and the key differences between these

two cards are the memory size and price. The Quadro RTX 8000 GPU should be selected over the Quadro RTX 6000 GPU if there is a requirement for larger memory to power virtual workstations that support very large files, or models. The RTX 6000/8000 is a dual slot card, which allows for up to three GPUs to be installed in many 2RU, 2-socket servers.

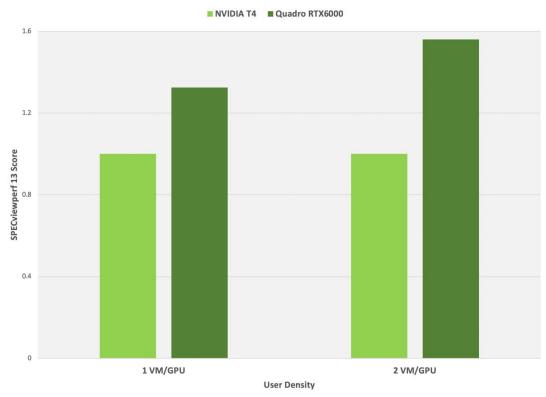


Table 4. Up to 1.3X performance achieved with Quadro RTX 6000 over T4

#### SERVER RECOMMENDATION: DUAL SOCKET, 2U RACK SERVER

A two RU, 2-socket server configured with two Intel Xeon Gold 6154 processors is recommended. With a high-frequency 3.0 GHz combined with 18-cores, this CPU is well-suited for optimal performance for each end user while supporting the highest user scale, making it a cost-effective solution for Dassault Systèmes CATIA.

#### SUFFICIENT SYSTEM MEMORY FOR EACH INDIVIDUAL USER

While SPECviewperf 13 performs optimally with 8 GB of system memory for each virtual machine, Dassault Systèmes CATIA customers typically assign 16 - 32 GB of system memory to medium users for optimal performance. System memory requirements don't change with the transition to virtual workstations powered by Quadro vDWS, therefore the same amount of system memory that is used in a physical workstation should be assigned to the Quadro vDWS accelerated virtual machine.

#### FLASH BASED STORAGE FOR BEST PERFORMANCE

The use of flash-based storage, such as solid-state drives (SSDs) are recommended for optimal performance. Flash-based storage is the common choice with Dassault Systèmes CATIA users using physical workstations and similar performance can be achieved in similarly configured virtual environments.

#### NVIDIA QUADRO VIRTUAL DATA CENTER WORKSTATION SIZING GUIDE FOR DASSAULT SYSTÈMES CATIA

A typical configuration for non-persistent virtual machines is to use the direct attached storage (DAS) on the server in a RAID 5 or RAID 10 configuration. For persistent virtual machines, a high performing all-flash storage solution is the preferred option.

#### TYPICAL NETWORKING CONFIGURATION FOR QUADRO vDWS

There is no typical network configuration for in a Quadro vDWS powered virtual environment since this varies based on multiple factors including choice of hypervisor, persistent versus non-persistent virtual machines, and choice of storage solution. Most customers are using 10 GbE networking for optimal performance.

#### OPTIMIZING FOR DEDICATED QUALITY OF SERVICE

For comparative purposes, we also considered the requirements for a configuration optimized for performance only. This configuration option does not take into account the need to also optimize for scale, or user density. Additionally, this configuration option is based solely on performance results using the SPECviewperf benchmark.

As with the recommended best practice, which is optimized for both performance and user density, NVIDIA T4 is recommended for both light and medium users. For heavy users, the Quadro RTX 6000 or 8000 is recommended. We also recommend that a larger profile size be used, 8Q for light users, 16Q for medium users and 24Q for heavy users. As a result, fewer users can be supported on each server. If only performance is important, it is recommended that the fixed share scheduler is utilized.

This configuration for "performance-only" is based on running SPECviewperf across all virtual machines since it shows the impact of a peak workload on all resources of the server, including CPU, memory, GPU, and network, to best architect the solution. The dedicated performance data in this application sizing guide shows SPECviewperf 13 running at scale.

Tests are simultaneously executing on all virtual machines with no pauses or idle time. This workflow is not typical in a true production environment but provides a methodology for assessing dedicated

performance during these worst-case scenarios.



Table 5. Comparison of VMs Per GPU performance Utilization Based on Dedicated Performance vs Best Effort Configs

## **DEPLOYMENT BEST PRACTICES**

#### 1. RUN A PROOF OF CONCEPT

The most successful deployments are those that balance user density (scalability) with performance. This is achieved when Quadro vDWS-powered virtual machines are used in production while objective measurements and subjective feedback from end users is gathered.

Objective Measurements	Subjective Feedback
Loading time of application	Overall user experience
Loading time of dataset	Application performance
Utilization (CPU, GPU, network)	Zooming and panning experience

Table 6. Example metrics for a successful POC

#### 2. LEVERAGE MANAGEMENT AND MONITORING TOOLS

Quadro vDWS software on NVIDIA GPUs provides extensive monitoring features enabling IT to better understand usage of the various engines of an NVIDIA GPU. The utilization of the compute engine, the frame buffer, the encoder, and decoder can all be monitored and logged through a command line interface called the NVIDIA System Management Interface (nvidia-smi), accessed on the hypervisor or within the virtual machine. In addition, NVIDIA vGPU metrics are integrated with Windows Performance Monitor (PerfMon) and through management packs like VMware vRealize Operations.

To identify bottlenecks of individual end users or of the physical GPU serving multiple end users, execute the following nvidia-smi commands on the hypervisor.

```
Virtual Machine Frame Buffer Utilization:
nvidia-smi vgpu -q -l 5 | grep -e "VM ID" -e "VM Name" -e "Total" -e "Used" -e "Free"
```

Virtual Machine GPU, Encoder and Decoder Utilization: nvidia-smi vgpu -q -l 5 | grep -e "VM ID" -e "VM Name" -e "Utilization" -e "Gpu" -e "Encoder" -e "Decoder"

```
Physical GPU, Encoder and Decoder Utilization: nvidia-smi -q -d UTILIZATION -l 5 | grep -v -e "Duration" -e "Number" -e "Max" -e "Min" -e "Avg" -e "Memory" -e "ENC" -e "DEC" -e "Samples"
```

#### 3. UNDERSTAND YOUR USERS

Another benefit of performing a POC prior to deployment is that it enables more accurate categorization of user behavior and GPU requirements for each virtual workstation. Customers often segment their end users into user types for each application and bundle similar user types on a host. Light users can be supported on a smaller GPU and smaller profile size while heavy users require more GPU resources, a large profile size and, may be best supported on a larger GPU.

User Classification	Description
Light	<ul> <li>View-only and full application</li> <li>Accessing individual parts or small assemblies</li> </ul>
Medium	<ul> <li>View-only or full application</li> <li>Accessing medium assemblies</li> </ul>
Heavy	<ul> <li>Full application</li> <li>Accessing larger assemblies or full model</li> </ul>

Table 7. Common user types for Dassault Systèmes CATIA

#### 4. USE INDUSTRY STANDARD BENCHMARKS

Benchmarks like SPECviewperf can be used to help size a deployment but they have some limitations. The SPECviewperf benchmarks simulate peak workloads, when there is the highest demand for GPU resources across all virtual machines. The benchmark doesn't account for the times when the system isn't fully utilized, or which hypervisors, and the best effort scheduling policy to leverage to achieve higher user densities with consistent performance.

The table below demonstrates how workflows processed by end users are typically interactive, which means there are multiple short idle breaks when users require less performance and resources from the hypervisor and NVIDIA vGPU.

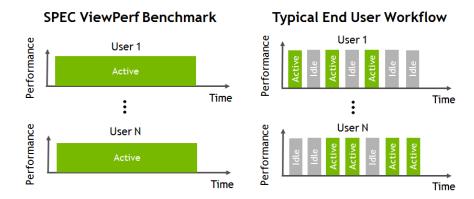


Table 8. Comparison of SPECviewperf benchmark utilization versus a typical end user workflow

NVIDIA used a custom-designed benchmarking engine to conduct vGPU testing at scale. This benchmarking engine automates the testing process from provisioning virtual machines, establishing remote connections, executing SPECviewperf, and analyzing the results across all virtual machines. Dedicated performance scores mentioned in this application guide are based on SPECviewperf 13 which was run in parallel on all virtual machines with scores averaged across three runs.

#### 5. UNDERSTANDING THE GPU SCHEDULER

NVIDIA Quadro vDWS provides three GPU scheduling options to accommodate a variety of QoS requirements of customers.

- 1) Fixed share scheduling guarantees the same dedicated quality of service at all times.
- 2) Best effort scheduling<sup>2</sup> provides consistent performance at a higher scale and therefore reduces the TCO per user.
- 3) Equal share scheduling provides equal GPU resources to each running VM. As vGPUs are added or removed, the share of GPU processing cycles allocated changes accordingly, resulting in performance to increase when utilization is low, and decrease when utilization is high.

Organizations typically select the best effort GPU scheduler policy for their deployment to achieve better utilization of the GPU, which usually results in supporting more users per server with a lower quality of service (QoS) and better TCO per user.

The below example demonstrates the different numbers of users per server that can be reached by applying different QoS thresholds via GPU Scheduling policies. Choosing the Fixed Share Scheduler always guarantees a particular QoS. In this example, two users on a T4 will always experience performance similar to a workstation with Quadro P22000 GPU. Using the Best Effort Scheduler, which is the most commonly chosen GPU scheduling option for enterprises and does not provide the same level of QoS, could allow more users to experience a Quadro P2200 level performance but user performance will vary depending on load from other users on the same T4 at any given time. A single user on a T4 will experience performance similar to a Quadro P4000 but as density increases to 3-8 users per GPU, the performance can be similar to a workstation with a Quadro P620 card. The below

<sup>&</sup>lt;sup>2</sup> Available since 2013 when NVIDIA virtual GPU technology was first introduced

example assumes sufficient frame buffer at all scales to demonstrate options on how GPU scheduling policies can impact scale.

	Dedicated Performance (Fixed Share scheduler)	Typical Customer Configuration (Best Effort Scheduler)
Users/Server Host (6 x NVIDIA T4)	12 (2 users per GPU with the performance of P2200 at all times)	16-24 (3 - 8 users per GPU with the performance of P620-P4000)

Table 9. T4 user density with Fixed Share Scheduler versus Best Effort Scheduler

The fixed share scheduling policies guarantee equal GPU performance across all vGPUs sharing the same physical GPU. Dedicated quality of service simplifies a POC since it allows the use of common benchmarks used to measure physical workstation performance such as SPECviewperf, to compare the performance with current physical or virtual workstations.

The best effort scheduler leverages a round-robin scheduling algorithm which shares GPU resources based on actual demand which results in optimal utilization of resources. This results in consistent performance with optimized user density. The best effort scheduling policy best utilizes the GPU during idle and not fully utilized times, allowing for optimized density and a good QoS.

The table below shows that when using the best effort GPU scheduling policy, performance for an individual user that shares a GPU with other users can be as good as having a dedicated GPU, if the other end users aren't executing GPU intensive tasks in parallel.

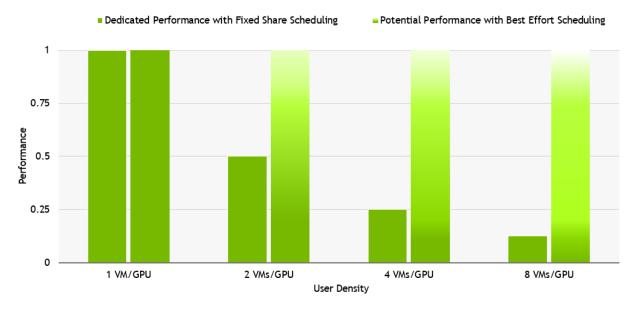


Table 10. Dedicated performance and potential performance comparison.

For details on the NVIDIA test environment used for this report, refer to the Appendix.

#### NVIDIA QUADRO VIRTUAL DATA CENTER WORKSTATION SIZING GUIDE FOR DASSAULT SYSTÈMES CATIA

## **SUMMARY**

When sizing a Quadro vDWS deployment for Dassault Systèmes CATIA, NVIDIA recommends conducting a POC and fully analyzing resource utilization using objective measurements and subjective feedback. The best effort scheduler option is recommended for enterprise deployments, and user density will be dependent on the hardware configuration and user types.

To see how you can virtualize Dassault Systèmes CATIA using Quadro vDWS software, <u>try it for free</u>. Or learn more about <u>Quadro vDWS software</u>.

# **APPENDIX**

## **NVIDIA TEST ENVIRONMENT**

VM Configuration	
Operating system	Windows 10 RS4
vCPUs	8 (single socket)
vMemory	16 GB
Internal Storage	100 GB
vGPU Driver Version	NVIDIA Virtual GPU Software 10.1
vGPU Software Edition	Quadro vDWS
vSync	Default
Frame Rate Limiter	Disabled
VDA Version	7.6
Direct Connect Version	7.6
Number of Screens	1
Screen Resolution	1920 x 1080

Table 11. Virtual Machine (VM) configuration details

Hypervisor Configuration				
Hypervisor	VMware vSphere 6.7.0 U3			
Remote Stack	VMware Horizon 7 with PCoIP			
Remote Stack Version	7.16			
VM Version	vmx-13			
VM Tools	10336			
GPU Allocation Policy	Depth-First			
vGPU Manager Version	NVIDIA Virtual GPU Software 10.1			

Table 12. Hypervisor configuration details

Server Configuration			
CPU	2 x Intel Xeon Gold 6154 CPUs (3.0 GHz)		
Memory	512 GB		
Hyperthreading	Enabled		
Power Setting	High Performance		
Storage Type	All-Flash SAN (iSCSI)		
Network	10 GbE		

Table 13. Server configuration details

©2020 NVIDIA Corporation. All rights reserved. NVIDIA, NVIDIA Quadro, and the NVIDIA logo are trademarks and/or registered trademarks of NVIDIA Corporation. All company and product names are trademarks or registered trademarks of the respective owners with which they are associated. JULY2020